



**TO:** Members of the State Board of Education

**FROM:** Karen B. Salmon, Ph.D.

**DATE:** February 23, 2021

**SUBJECT:** 2020 Data: Adjusted Cohort Graduation, Dropout Rate, and Postsecondary Enrollment

#### **PURPOSE:**

To provide the State Board of Education with 2020 data regarding the graduation and dropout rates.

#### **EXECUTIVE SUMMARY:**

Data to be presented will include:

- 1. Adjusted cohort graduation rate (four- and five-year)
- 2. Adjusted cohort dropout rate
- 3. Postsecondary enrollment

#### **ACTION:**

No action is necessary; for discussion only.



# Every Student Succeeds Act (ESSA) & Report Card &

State Board of Education % February 23, 2021 %



### Reporting for School Year 2019-2020 \*

Reporting Requirement	Dec 20	Jan 21	Feb 21	Mar 21
2020 Report Card Cover Page	Х			
2020 Cohort Graduation Rate			X	
2020 Cohort Dropout Rate			X	
2020 Postsecondary Enrollment			X	
Educator Qualifications				X
Per Pupil Expenditures				X



## Resource: Definitions of Adjusted ) Cohort, Graduation and Dropout Rate )

• #Four-year adjusted cohort graduation rate: the percentage of a school's cohort of first-time 9th grade students who graduate within four years (including the summer after the fourth year of high school), adjusted for students who transfer in and out of the cohort during that four-year period.

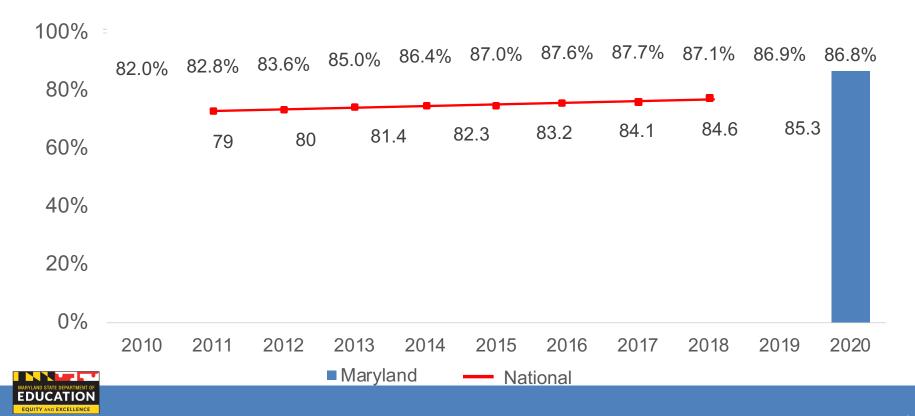
The 2019-2020 four-year adjusted cohort graduation rate is the number of students who earned a high school diploma at the end of the 2019-2020 school year (including summer), divided by: the number of first-time 9th graders in 2016-2017 (starting cohort) plus students who transferred in minus students who transferred out, emigrated, or deceased during the 2016-2017, 2017-2018, 2018-2019, and 2019-2020 school years.

- #Five-year adjusted cohort graduation rate: the percentage of a school's cohort of first-time 9th grade students who graduate within five years adjusted for students who transfer in and out of the cohort during that five-year period.
- #Four-year adjusted cohort dropout rate: the number of students who leave school, for any reason other than death, within the four year period divided by the number of students who form the adjusted cohort.



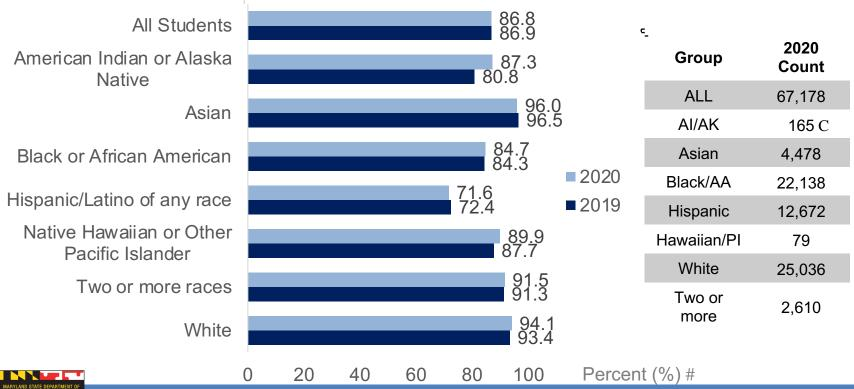
### Four-Year Adjusted Cohort Graduation Rate \*

#### 2020 and Historical \*



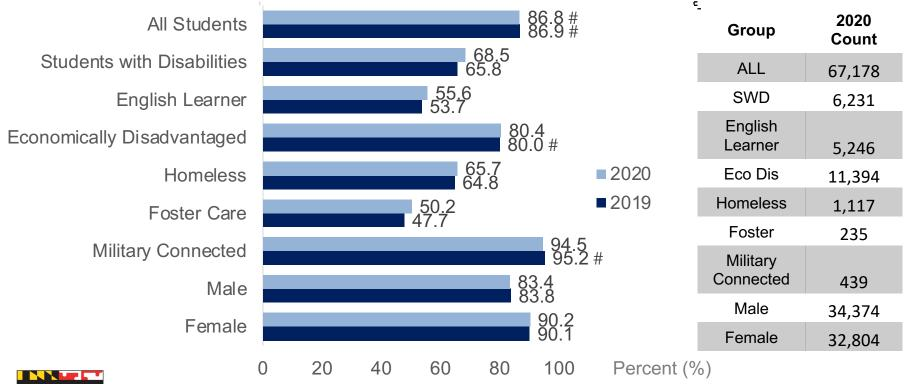
#### Four-Year Adjusted Cohort Graduation \*

### Rate, by Race/Ethnicity Student Group \*



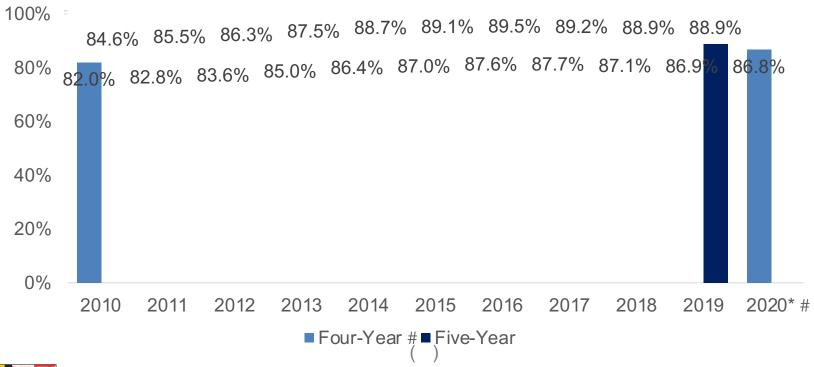
#### Four-Year Adjusted Cohort Graduation \*

Rate, by Gender or Special Service Group \*



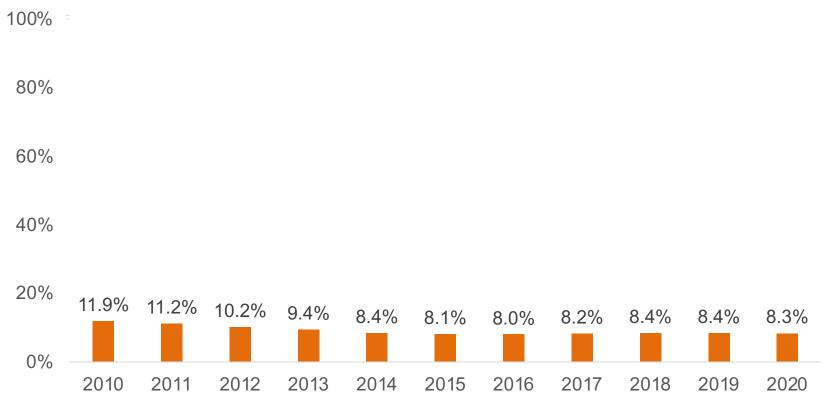
#### Four-Year and Five-Year \*

#### **Adjusted Cohort Graduation Rate** \*



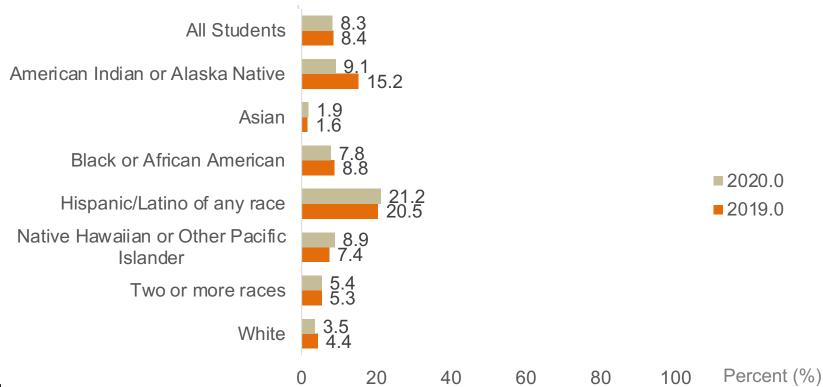


#### Four-Year Adjusted Cohort Dropout Rate \*



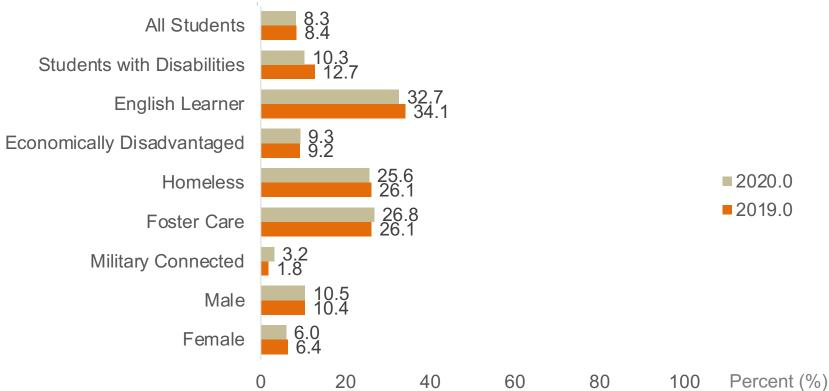


## Four-Year Adjusted Cohort Dropout Rate \* by Race/Ethnicity Student Group \*



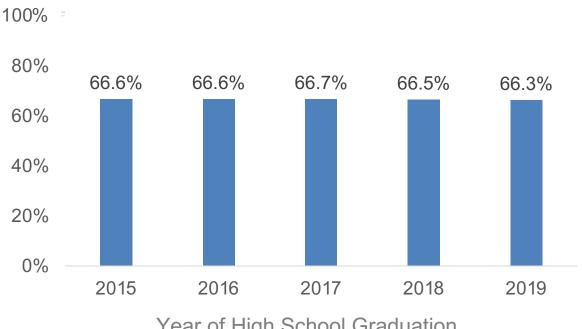


## Four-Year Adjusted Cohort Dropout Rate \* by Gender, Service Group





#### **Postsecondary Enrollment \***



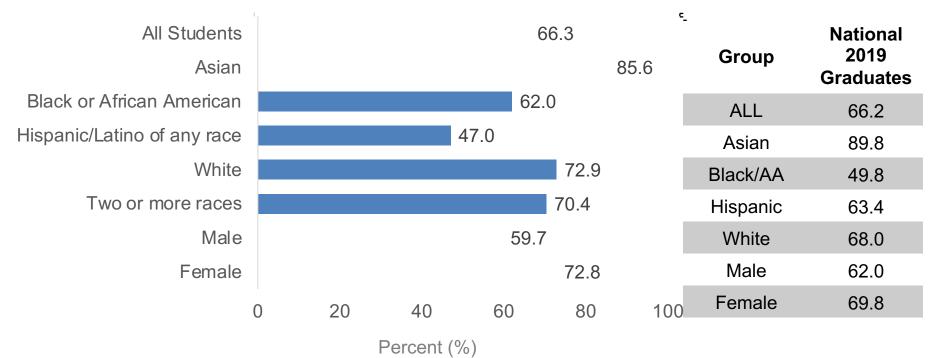
The percentage of Maryland. graduating students enrolling. in a Nationwide public or . non-public college within 12. months..

Year of High School Graduation



#### **Postsecondary Enrollment \***

#### by Race/Ethnicity, Gender Student Groups \*





### **Accountability and Data Reporting \***

https://reportcard.msde.maryland.gov/



