

State Superintendent of Schools

TO: Members of the State Board of Education

FROM: Mohammed Choudhury

DATE: August 24, 2021

SUBJECT: Spotlight on English Learners

PURPOSE:

To update the State Board on English Learners (ELs) in Maryland.

EXECUTIVE SUMMARY:

Information presented will include:

- 1. Description of Maryland English learners
- 2. Where our English learners are located
- 3. What programs, supports and services are provided to English learners
- 4. How English learners are identified and exited
- 5. Outcome data on English learners and recently exited ELs
- 6. Update on the Maryland's Blueprint for the Future EL workgroup.

ACTION:

No action is necessary; for discussion only.








Spotlight on English Learners

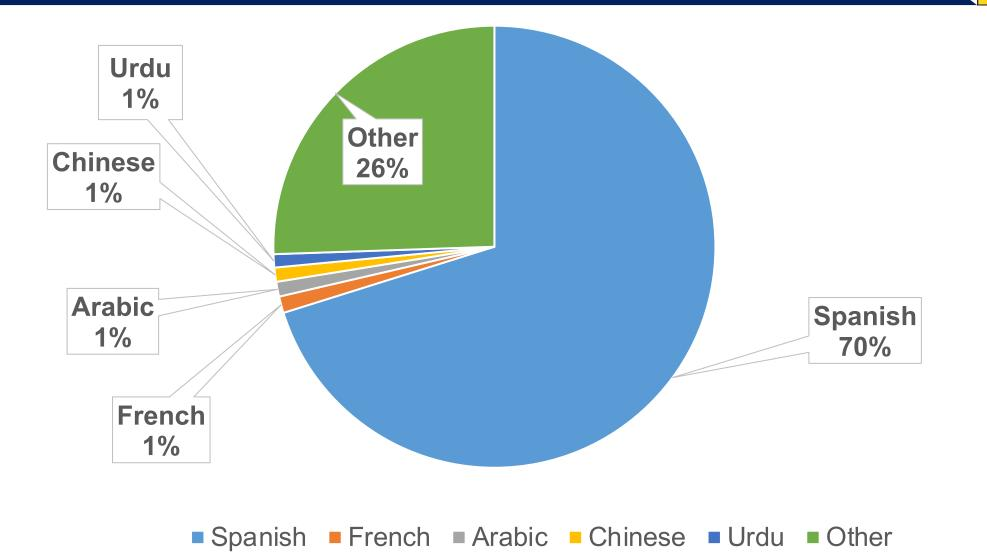
Maryland State Board of Education August 24, 2021

English Learners Bring Linguistic Diversity to Maryland



EDUC

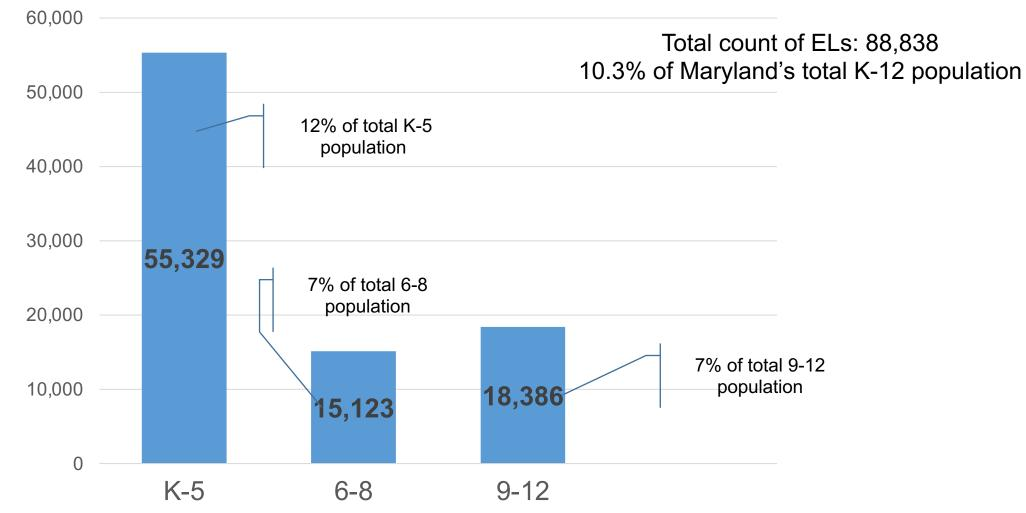
Top 5 Languages Spoken by Maryland English Learners



EDUCATIO

Grade Span of English Learners





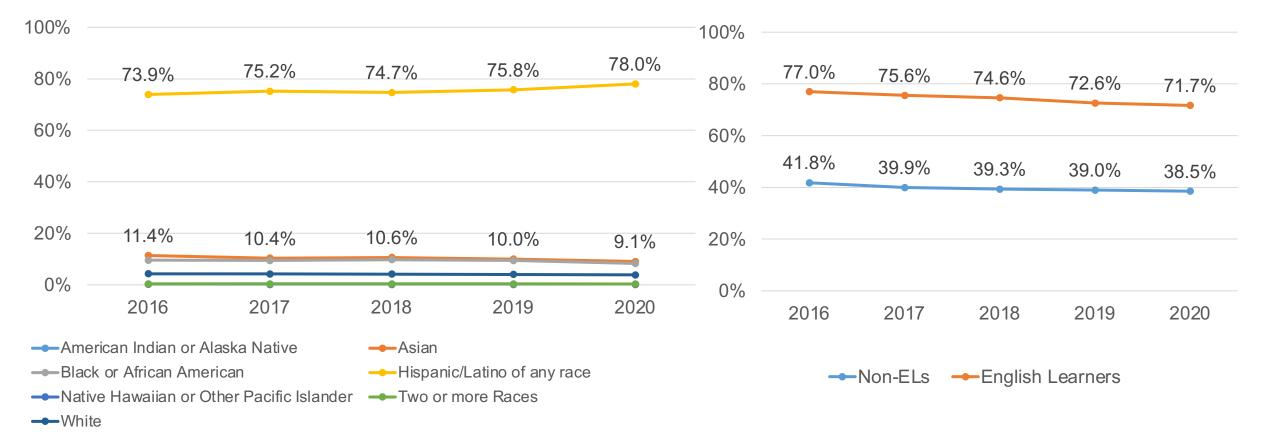
Source: 2020-21 October EL enrollment survey

Who are our English learners?



Racial Makeup of ELs in Maryland

% of Students Eligible for Free and Reduced Priced Meals by EL Status

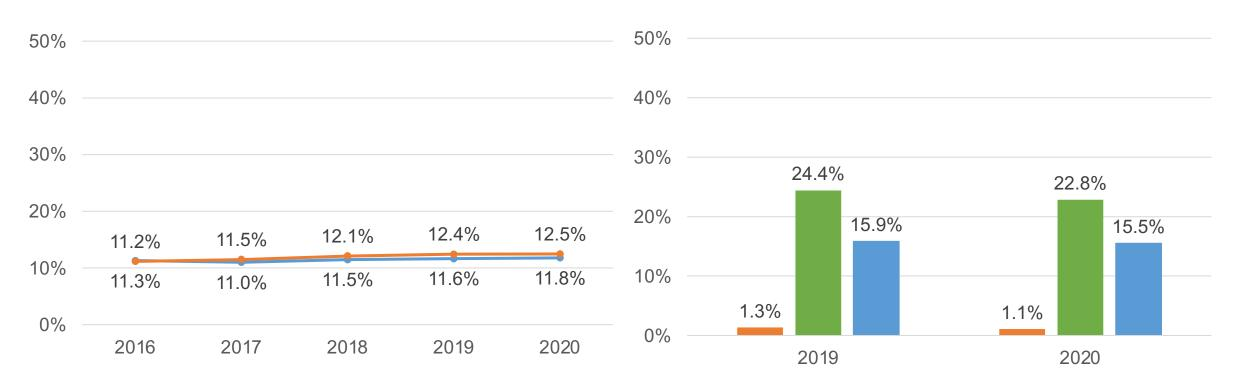


Who are our English learners?



% of Students with Disabilities by EL Status

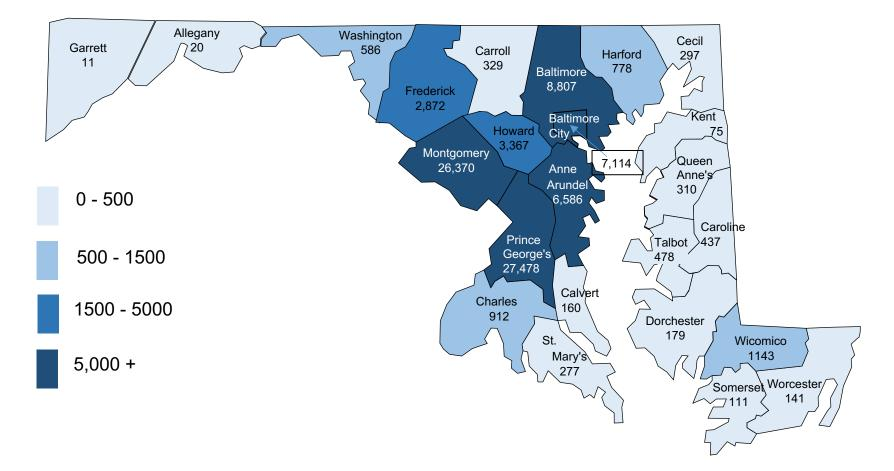
% Gifted and Talented Students by EL Status



English Learners
Reclassified ELs
Non-ELs

Where are English learners in Maryland?

Total count of English Learners: 88,838 2020-2021 Enrollment

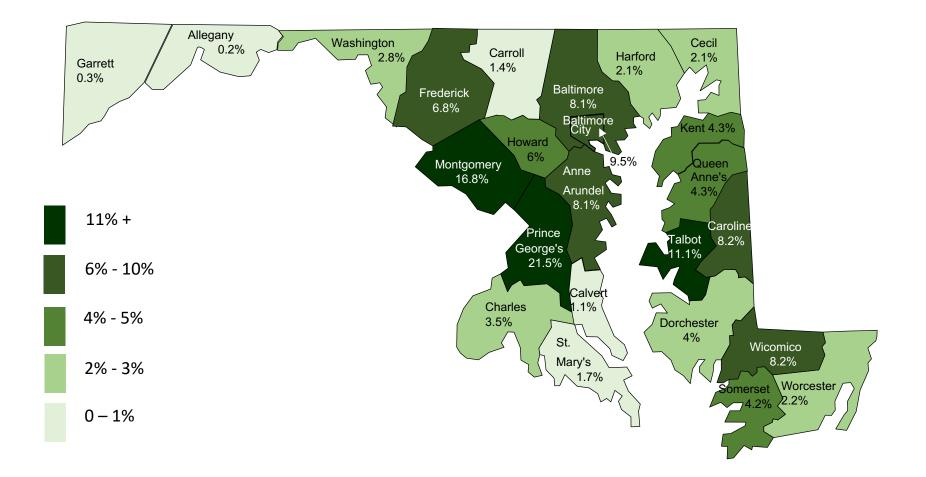


EDUCA

Where are English learners concentrated in Maryland?



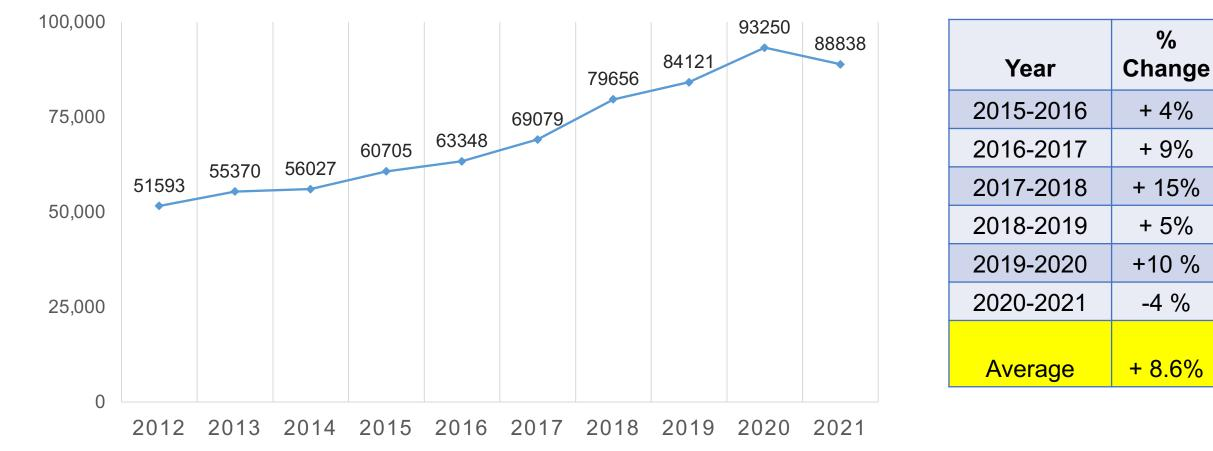
Percent of English learner population in local school systems 2020-2021 Enrollment



What is the change in Maryland's English learner population?

MARYLAND'S EL POPULATION

→ EL Population

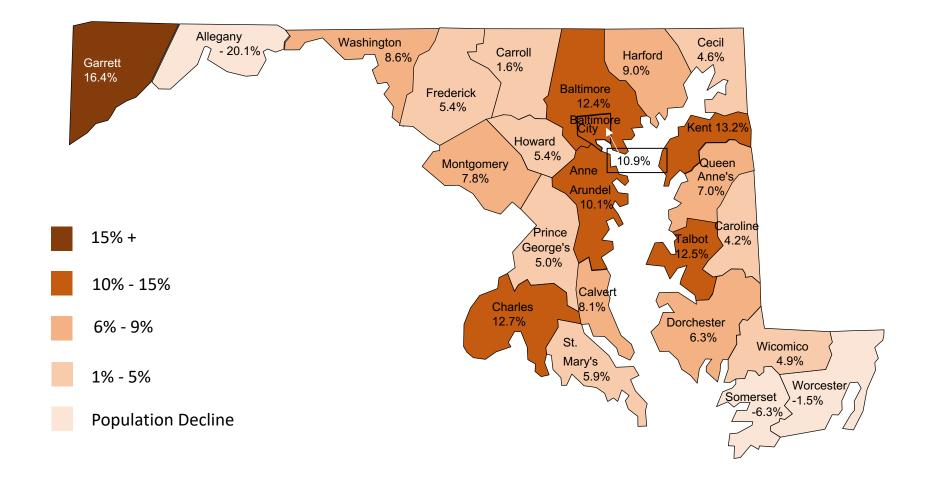


EDUC

What is the change in English learner population in local school systems?



English learner population change over the most recent 5 years



How are ELs identified and placed into English language delivery (ELD) services?

Upon enrollment each family completes a Home Language Survey (HLS). If a language other than English is indicated on the HLS, the student is screened for ELD services. Potential ELs are screened: <u>Grade 1-12</u> WIDA Screener <u>Kindergarten</u> WIDA Screener (for K) or

K-W-APT.

Parents are notified and may accept or refuse ELD services. WIDA scores are used to assist with class/course placement.

EDUCATIO

What programs and support are available to English learners in Maryland?

- 1. Pull-out and/or Push-in ESOL
- 2. Content-based English Instruction
- 3. Sheltered English Instruction
- 4. Two-way Immersion
 - Caroline County Public Schools
 - Montgomery County Public Schools
 - Prince George's County Public Schools
- 5. Transitional Bilingual

What is Maryland's exit procedure?

ELs, including students whose parents refused English language development (ELD) services, are assessed annually to measure English language proficiency.

The annual scores of ACCESS for ELLs or Alternate ACCESS for ELLs are used to make exit and course decisions.

Parents are notified of the exit from ELD services. Reclassified English learners (RELs) are monitored for two years after exiting from ELD services.

RELs can resume ELD services based on academic performance.

EDUCATIO

What is Maryland's exit criteria?



Entering
1Emerging
2Developing
3Expanding*
4Bridging
5

English learners Exit when they have achieved an overall proficiency level of 4.5 or above on the English language proficiency test.

| Initiating | Exploring | Engaging | Entering | Emerging* |
|------------|-----------|----------|----------|-----------|
| A1 | A2 | A3 | P1 | P2 |
| | | | | |

*English learners with significant cognitive disabilities take an alternate English language proficiency test and exit when they have achieved an overall proficiency level of P2.

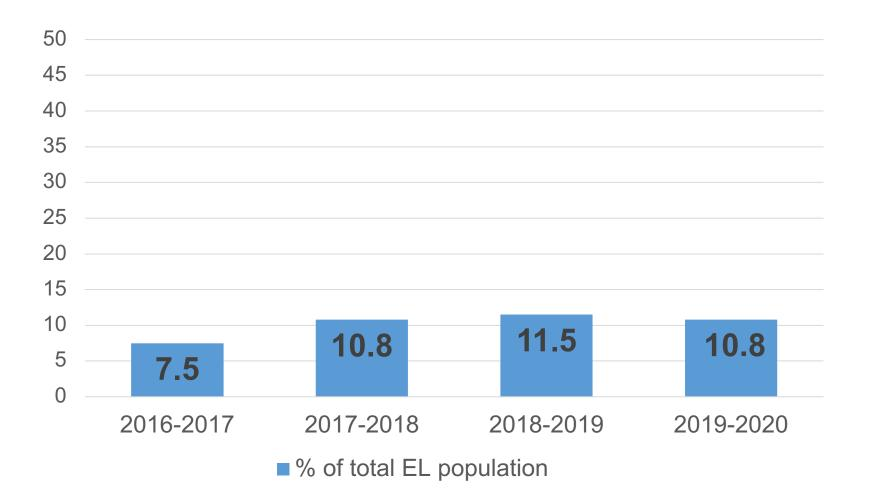
The annual scores of ACCESS for ELLs or Alternate ACCESS for ELLs

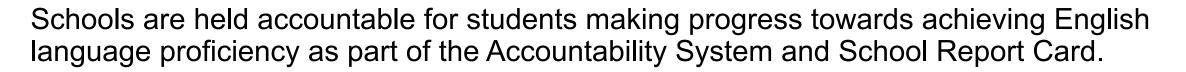
are used to make exit and course decisions.

How many English learners achieve English proficiency annually?



Maryland's EL Exit Rate



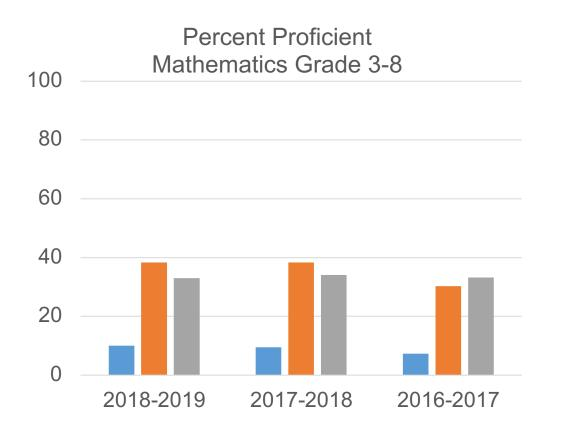


| Initial Year Proficiency Level | Year 2 | Year 3 | Year 4 | Year 5 | Year 6 |
|--------------------------------------|--------|--------|--------|--------|--------|
| 1.0-1.9 | 2.0 | 2.9 | 3.6 | 4.1 | 4.5 |
| 2.0-2.9 | 2.9 | 3.6 | 4.1 | 4.5 | |
| 3.0-3.9 | 3.7 | 4.2 | 4.5 | | |
| 4.0-4.4 | 4.3 | 4.5 | | | |
| 4.5 or higher (proficiency goal met) | | | | | |

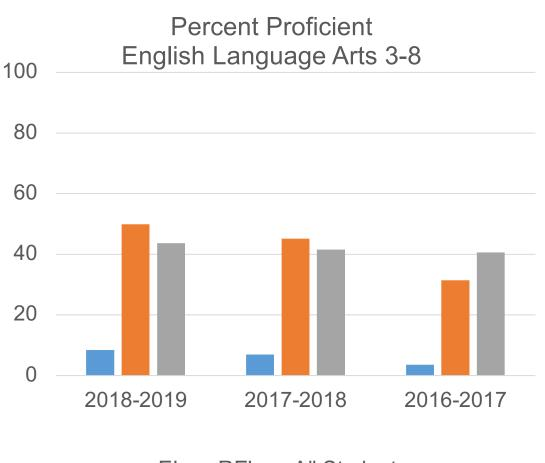
For example, if an English learner has an initial year proficiency level between a 3.0 and a 3.9, their target for their second year assessment result is 3.7, 4.2 in their third year, and 4.5 in their fourth year. A level of 4.5 or higher means the student has met Maryland's exit target.

How do English learners and recently reclassified* perform on Grade 3-8 state assessments?





| EL REL | All | Students |
|--------|-----|----------|
|--------|-----|----------|



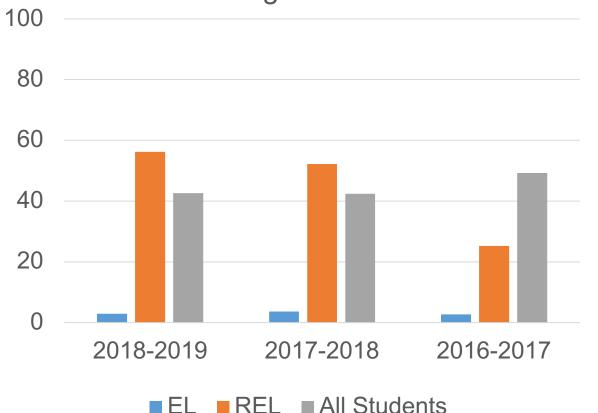
■ EL ■ REL ■ All Students

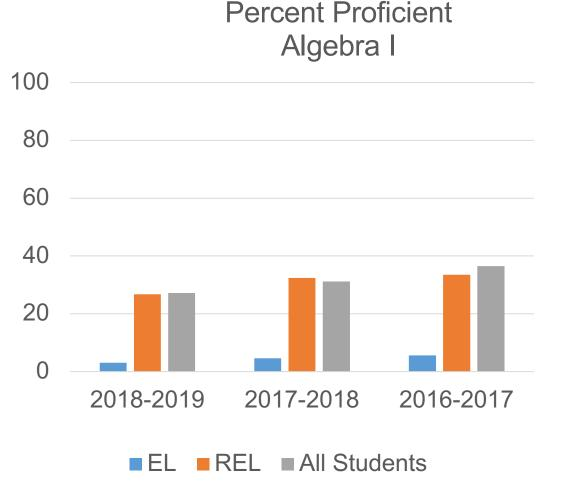
*Recently reclassified are English learners up to 2 years after exiting.

How do English learners and recently reclassified* perform on high school state assessments?

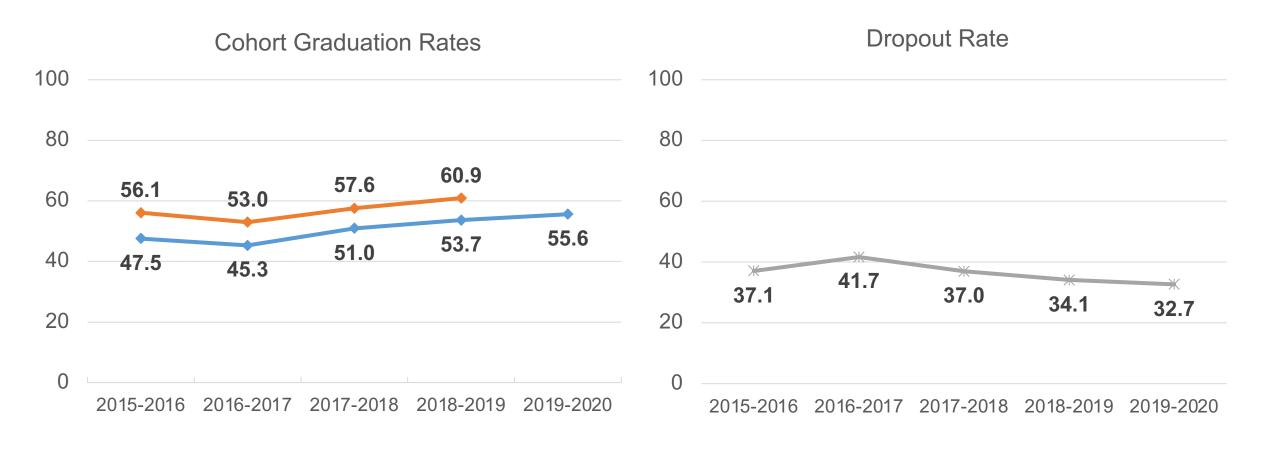


Percent Proficient English 10





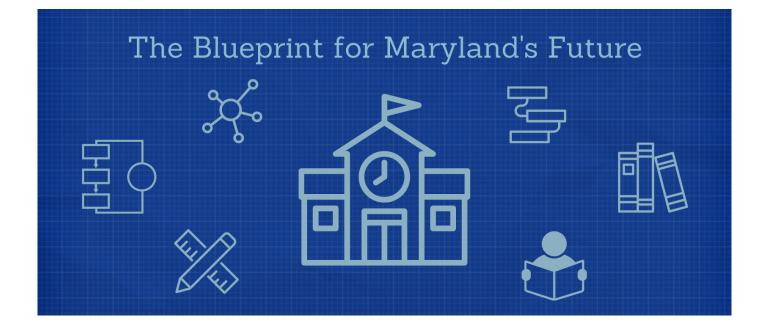




← 4-year cohort grad rate ← 5-year cohort grad rate

English Learner Workgroup





<u>House Bill 1300</u> (2020) Blueprint for Maryland's Future (pages 231-233) <u>House Bill 1372</u> (2021) Blueprint for Maryland's Future (pages 35-37)